INDEX 1

ALUCOBOND® PLUS HORIZONTAL SYSTEM: 2-C-ACM

01. ALUCOBOND® PLUS: PARAPET 2-C-ACM

02. ALUCOBOND® PLUS: HORIZONTAL 2-C-ACM

03. ALUCOBOND® PLUS: ACCENT REVEAL 2-C-ACM

04. ALUCOBOND® PLUS: BASE 2-C-ACM

05. ALUCOBOND® PLUS: WALL/SOFFIT TRANSITION 2-C-ACM

06. ALUCOBOND® PLUS: WINDOW HEAD 2-C-ACM 07. ALUCOBOND® PLUS: WINDOW SILL 2-C-ACM

08. ALUCOBOND® PLUS: WINDOW JAMB 2-C-ACM

09. ALUCOBOND® PLUS: OUTSIDE CORNER 2-C-ACM

10. ALUCOBOND® PLUS: VERTICAL JOINT 2-C-ACM

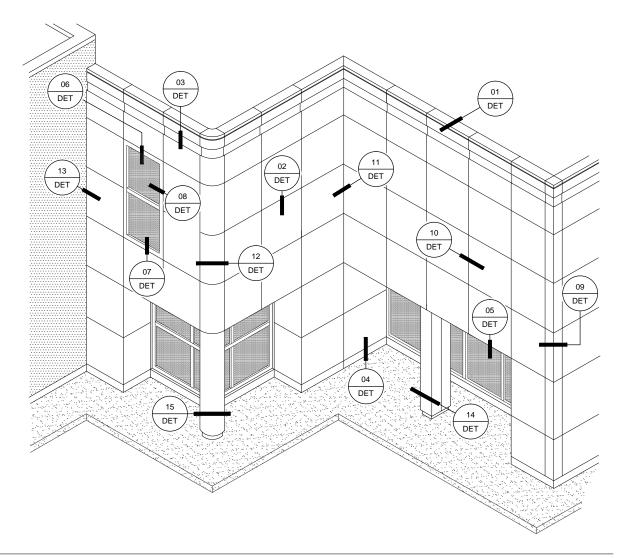
11. ALUCOBOND® PLUS: INSIDE CORNER 2-C-ACM

12. ALUCOBOND® PLUS: RADIUS OUTSIDE CORNER 2-C-ACM

13. ALUCOBOND® PLUS: ENDWALL CONDITION 2-C-ACM

14. ALUCOBOND® PLUS: SQUARE COLUMN COVER 2-C-ACM

15. ALUCOBOND® PLUS: RADIUS COLUMN COVER 2-C-ACM



RAINSCREEN SYSTEM DETAIL LAYOUT

NOTE: THIS IS A "RAINSCREEN" SYSTEM. THE BUILDING MUST BE WEATHERTIGHT PRIOR TO THE INSTALLATION OF THE PANEL SYSTEM.

Styro Systems & Claddings, Inc.



info@styrosystemscarolinas.com www.styrosystemscarolinas.com

> 8206 Village Harbor Dr. Cornelius, NC 28031 (704) 895-6006 P. (704) 894-9082 F.

This document is property of nwfacade and should not be used, duplicated or modified without the express written consent. Copyright © 2021 nwfacade, All Rights Reserved: Drawing is for visual urposes only, GC, Installer, supplier contractor to verify all product materials, dimensions, color, size

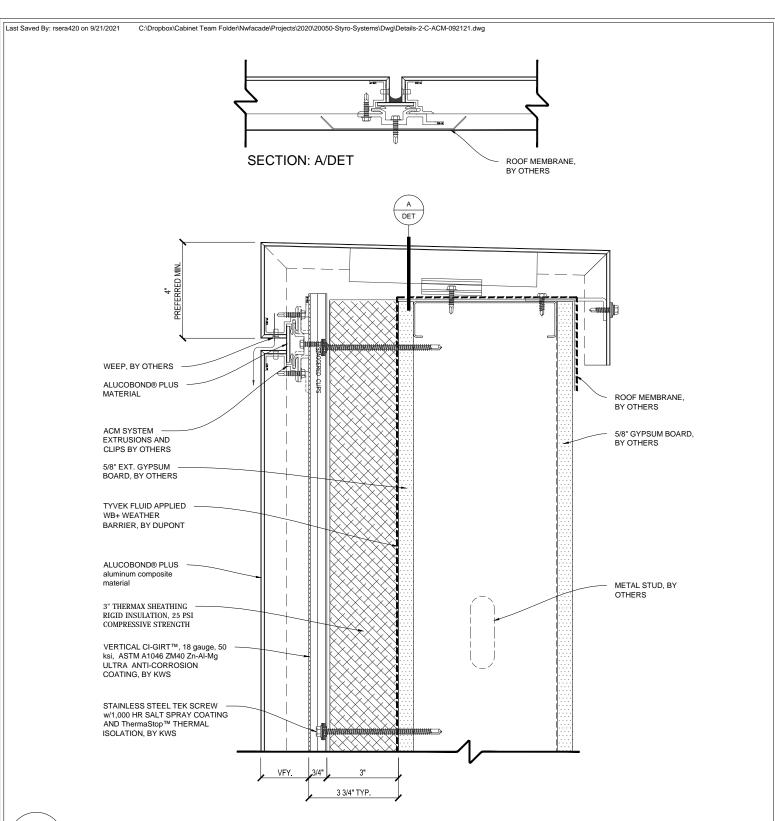
	#	DESCRIPTION	DATE	INI.
1 5-MV-ACM F		5-MV-ACM Final	09/14/2021	rps
-	2	2-C-ACM Final	09/21/2021	rps
	3	-		
	4	-		-
	5	-		
	6			
	7	-		
	8	-		1

Styro-Systems 2-C-ACM

EXPLICITLY EXCLUDED.

DRAWING DISCLAIMER:
ILLUSTRATION ONLY, DETAILS ARE PROVIDED FOR CONCEPTUAL PURPOSES
ONLY, ALWAYS REVIEW LOADING REQUIREMENTS WITH THE PROJECT ENGINEER
FOR LOCAL/STATE STANDARD CODE REQUIREMENTS, AND USE APPROPRIATE
FASTENERS AND SPACING AS REQUIRED. PROJECT SPECIFIC ENGINEERING (BY
OTHERS) IS REQUIRED TO ADDRESS LOCAL WIND LOAD, CLADDING
WEIGHT/TYPE, PROJECTION, SPACING, ORIENTATION AND SUPPORT LOADING,
ETC.) ALWAYS CONSULT LOCAL BUILDING AND FIRE CODE REQUIREMENTS
RELATED TO NFPA 285, HOURLY WALL ASSEMBLIES OR OTHER FIRE RELATED
REQUIREMENTS. CONTACT STYRO SYSTEMS & CLADDING, INC. FOR ADDITIONAL
INFORMATION. GUIDE DETAILS BY STYRO SYSTEMS & CLADDING, INC. FOR ADDITIONAL
CONDITIONS FOR CLADDING ATTACHMENT AND SYSTEMS ONLY. ALL IMPLIED
WARRANTIES INCLUDING APPROPENTATENESS FOR A SPECIFIC PURPOSE ARE

Title:	DET	
Scale:		
Number:	20050	
Sheet:	KFY	



01 \ AL

ALUCOBOND® PLUS: PARAPET 2-C-ACM

DET / ARCH REF:

Styro Systems & Claddings, Inc.



info@styrosystemscarolinas.com www.styrosystemscarolinas.com

> 8206 Village Harbor Dr. Cornelius, NC 28031 (704) 895-6006 P. (704) 894-9082 F.

This document is property of rivalcade and should not be used, duplicated or modified without the express written consent. Copyright © 2021 rivalcade, All Rights Reserved: Drawing is for visual purposes only, GC, installer, supplier contractor to verify all product materials, dimensions, color, size

	#	DESCRIPTION	DATE	INI.	
	1	5-MV-ACM Final	09/14/2021	rps	
	2	2-C-ACM Final	09/21/2021	rps	
	3	-			
	4	-			
	5	-		-	
	6	-			
1	7	-			
	8	-			

Styro-Systems 2-C-ACM

EXPLICITLY EXCLUDED.

DRAWING DISCLAIMER:
ILLUSTRATION ONLY, DETAILS ARE PROVIDED FOR CONCEPTUAL PURPOSES
ONLY, ALWAYS REVIEW LOADING REQUIREMENTS WITH THE PROJECT ENGINEER
FOR LOCAL/STATE STANDARD CODE REQUIREMENTS, AND USE APPROPRIATE
FASTENERS AND SPACING AS REQUIRED, PROJECT SPECIFIC ENGINEERING (BY
OTHERS) IS REQUIRED TO ADDRESS LOCAL WIND LOAD, CLADDING
WEIGHT/TYPE, PROJECTION, SPACING, ORIENTATION AND SUPPORT LOADING,
ETC., ALWAYS CONSULT LOCAL BUILDING AND FIRE CODE REQUIREMENTS
RELATED TO NFPA 285, HOURLY WALL ASSEMBLIES OR OTHER FIRE RELATED
REQUIREMENTS. CONTACT STYRO SYSTEMS & CLADDING, INC. FOR ADDITIONAL
INFORMATION. GUIDE DETAILS BY STYRO SYSTEMS & CLADDING, INC ARE
PROVIDED FOR GENERAL REFERENCE ONLY, AND REPRESENT TYPICAL
CONDITIONS FOR CLADDING ATTACHMENT AND SYSTEMS ONLY. ALL IMPLIED
WARRANTES INCLUDING APPROPRIATEMESS FOR A SPECIFIC PURPOSE ARE

Title:	DET

3" = 1'-0"

20050

oet: 01

STYRO SYSTEMS & CLADDINGS, INC.

8206 Village Harbor Dr. Cornelius, NC 28031 (704) 895-6006 P. (704) 894-9082 F.

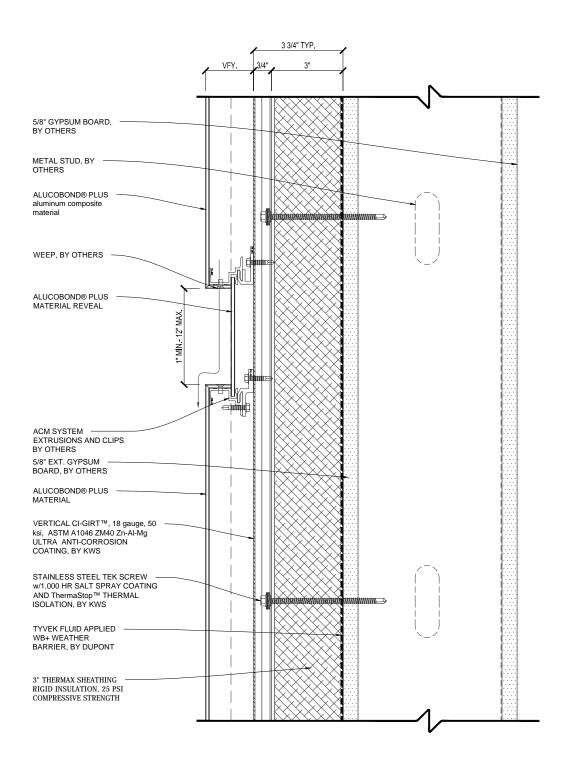
This document is property of nwfacade and should not be used, duplicated or modified without the express written consent. Copyright © 2021 rm/facade, All Rights Reserved: Drawing is for visual purposes only, GC, Installer, supplier contractor to verify all product materials, dimensions, color, size

#	DESCRIPTION	DATE	INI.	System:
1	5-MV-ACM Final	09/14/2021	rps	
2	2-C-ACM Final	09/21/2021	rps	DRAWING DISCLAIMER:
3			-	ONLY. ALWAYS REVIEW FOR LOCAL/STATE STAN
4		-	-	FASTENERS AND SPACIN OTHERS) IS REQUIRED T
5	-		-	WEIGHT/TYPE, PROJECT ETC.) ALWAYS CONSULT
6				RELATED TO NFPA 285, F REQUIREMENTS. CONTA INFORMATION, GUIDE DE
7	-			PROVIDED FOR GENERAL CONDITIONS FOR CLADE
8			-	WARRANTIES INCLUDING EXPLICITLY EXCLUDED.

DRAWING DISCLAIMER:
ILLUSTRATION ONLY, DETAILS ARE PROVIDED FOR CONCEPTUAL PURPOSES
ONLY, ALWAYS REVIEW LOADING REQUIREMENTS WITH THE PROJECT ENGINEER
FOR LOCALISTATE STANDARD CODE REQUIREMENTS, AND USE APPOPRIATE
FASTENERS AND SPACING AS REQUIRED. PROJECT SPECIFIC ENGINEERING (BY
OTHERS) IS REQUIRED TO ADDRESS LOCAL WIND LOAD, CLADDING
WEIGHTTYPE. PROJECTION, SPACING, ORIENTATION AND SUPPORT LOADING,
ETC.) ALWAYS CONSULT LOCAL BUILDING AND FIRE CODE REQUIREMENTS
ETC.) ALWAYS CONSULT LOCAL BUILDING AND FIRE CODE REQUIREMENTS RECALED TO N-PA 285, HOURLY WALL ASSEMBLIES OR OTHER FIRE RELATED RECOURSEMENTS. CONTACT STYRO SYSTEMS & CLADDING, INC. FOR ADDITIONAL INFORMATION. GUIDE DETAILS BY STYRO SYSTEMS & CLADDING, INC ARE PROVIDED FOR GENERAL REFERENCE ONLY AND REPRESENT TYPICAL CONDITIONS FOR CLADDING ATTACHMENT AND SYSTEMS ONLY. ALL IMPLIED WARRANTIES INCLUDING APPROPRIATENESS FOR A SPECIFIC PURPOSE ARE

20050

02



ALUCOBOND® PLUS: ACCENT REVEAL 2-C-ACM

DET / ARCH REF:

Styro Systems & Claddings, Inc.



info@styrosystemscarolinas.com
www.styrosystemscarolinas.com

8206 Village Harbor Dr. Cornelius, NC 28031 (704) 895-6006 P. (704) 894-9082 F.

This document is property of nwfacade and should not be used, duplicated or modified without the express written consenst. Copyright © 2021 nwfacade, All Rights Reserved: Drawing is for visual purposes only, GC, Installer, supplier contractor to verify all product materials, dimensions, color, size.

1	#	DESCRIPTION	DATE	INI.	
l	1	5-MV-ACM Final	09/14/2021	rps	
	2	2-C-ACM Final	09/21/2021	rps	
	3	-			
	4	-			
l	5	-	-		
	6	-			
1	7	-			
	8	-			

Styro-Systems 2-C-ACM

EXPLICITLY EXCLUDED.

DRAWING DISCLAIMER:

ILLUSTRATION ONLY, DETAILS ARE PROVIDED FOR CONCEPTUAL PURPOSES
ONLY, ALWAYS REVIEW LOADING REQUIREMENTS WITH THE PROJECT ENGINEER
FOR LOCALSTATE STANDARD CODE REQUIREMENTS WITH THE PROJECT ENGINEER
FOR LOCALSTATE STANDARD CODE REQUIREMENTS, AND USE APPOPRIATE
FASTENERS AND SPACING AS REQUIRED. PROJECT SPECIFIC ENGINEERING (BY
OTHERS) IS REQUIRED TO ADDRESS LOCAL WIND LOAD, CLADDING
WEIGHTTYPE, PROJECTION, SPACING, ORIENTATION AND SUPPORT LOADING,
ETC.) ALWAYS CONSULT LOCAL BUILDING AND FIRE CODE REQUIREMENTS
RELATED TO NFPA 258, HOURLY WALL ASSEMBLIES OR OTHER FIRE RELATED
REQUIREMENTS. CONTACT STYRO SYSTEMS & CLADDING, INC. FOR ADDITIONAL
INFORMATION, GUIDE DETAILS BY STYRO SYSTEMS & CLADDING, INC ARE
PROVIDED FOR GENERAL REFERENCE ONLY AND REPRESENT TYPICAL
CONDITIONS FOR CLADDING ATTACHMENT AND SYSTEMS ONLY. ALL IMPLIED
WARRANTIES INCLUDING APPROPRIATENESS FOR A SPECIFIC PURPOSE ARE

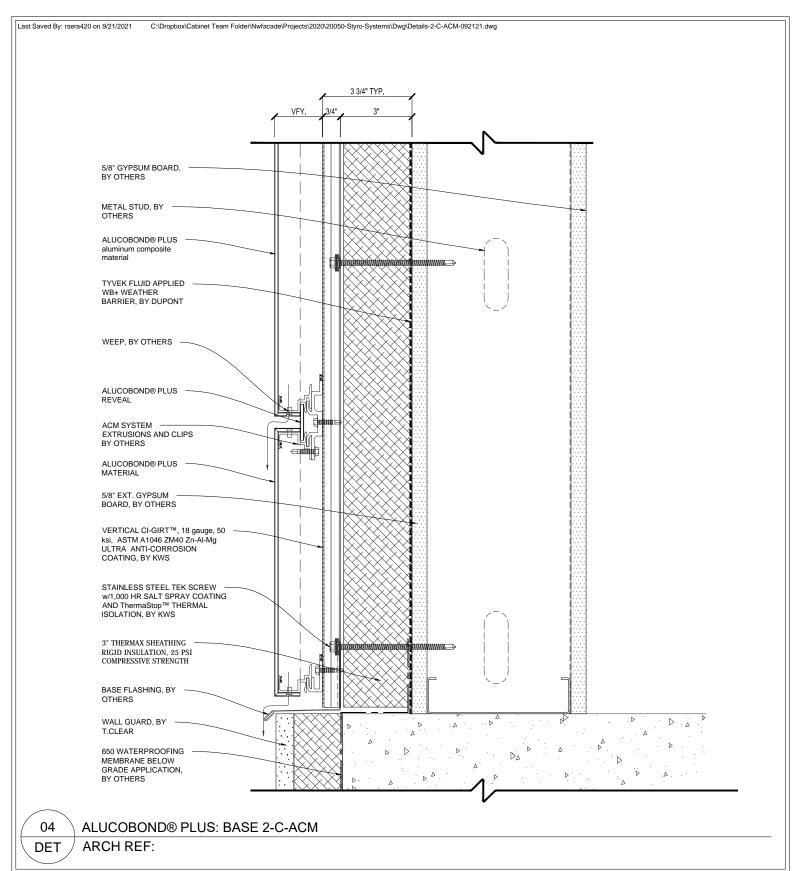
Title:	DET	

3" = 1'-0"

umber:

20050

03



Styro Systems & Claddings, Inc.

STYRO SYSTEMS & CLADDINGS, INC.

info@styrosystemscarolinas.com www.styrosystemscarolinas.com

> 8206 Village Harbor Dr. Cornelius, NC 28031 (704) 895-6006 P. (704) 894-9082 F.

This document is property of nwfacade and should not be used, duplicated or modified without the express written consent. Copyright © 2021 rm/facade, All Rights Reserved: Drawing is for visual purposes only, GC, Installer, supplier contractor to verify all product materials, dimensions, color, size

#	DESCRIPTION	DATE	INI.
1	5-MV-ACM Final	09/14/2021	rps
2	2-C-ACM Final	09/21/2021	rps
3	-		1
4	-		-
5	-		-
6	-		1
7	-		
8	-		-
	1 2 3 4 5 6 7	1 5-MV-ACM Final 2 2-C-ACM Final 3 4 5 6 7	1 5-MV-ACM Final 09/14/2021 2 2-C-ACM Final 09/21/2021 3

Styro-Systems 2-C-ACM

EXPLICITLY EXCLUDED.

DRAWING DISCLAIMER:
ILLUSTRATION ONLY, DETAILS ARE PROVIDED FOR CONCEPTUAL PURPOSES
ONLY, ALWAYS REVIEW LOADING REQUIREMENTS WITH THE PROJECT ENGINEER
FOR LOCAL/STATE STANDARD CODE REQUIREMENTS, AND USE APPROPRIATE
FASTENERS AND SPACING AS REQUIRED, PROJECT SPECIFIC ENGINEERING (BY
OTHERS) IS REQUIRED TO ADDRESS LOCAL WIND LOAD, CLADDING
WEIGHT/TYPE, PROJECTION, SPACING, ORIENTATION AND SUPPORT LOADING,
ETC., ALWAYS CONSULT LOCAL BUILDING AND FIRE CODE REQUIREMENTS
RELATED TO NFPA 285, HOURLY WALL ASSEMBLIES OR OTHER FIRE RELATED
REQUIREMENTS. CONTACT STYRO SYSTEMS & CLADDING, INC. FOR ADDITIONAL
INFORMATION. GUIDE DETAILS BY STYRO SYSTEMS & CLADDING, INC ARE
PROVIDED FOR GENERAL REFERENCE ONLY AND REPRESENT TYPICAL
CONDITIONS FOR CLADDING ATTACHMENT AND SYSTEMS ONLY. ALL IMPUIED
WARRANTES INCLUDING APPROPRIATEMESS FOR A SPECIFIC PURPOSE ARE

ile:	DET
	DET

3" = 1'-0"

umber:

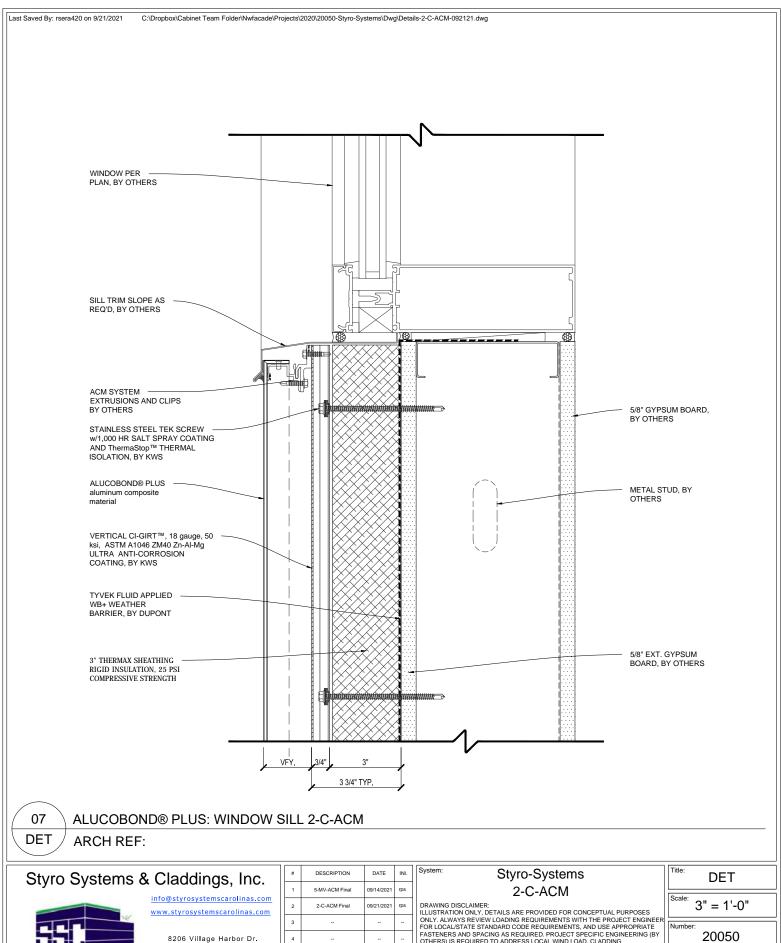
20050

04

This document is property of nwfacade and should not be used, duplicated or modified without the express written consent. Copyright © 2021 rm/facade, All Rights Reserved: Drawing is for visual purposes only, GC, Installer, supplier contractor to verify all product materials, dimensions, color, size

RECALED TO NPA 285, HOURLY WALL ASSEMBLIES ON CHER FIRE RELATED RECOURSEMENTS. CONTACT STYRO SYSTEMS & CLADDING, INC. FOR ADDITIONAL INFORMATION. GUIDE DETAILS BY STYRO SYSTEMS & CLADDING, INC ARE PROVIDED FOR GENERAL REFERENCE ONLY AND REPRESENT TYPICAL CONDITIONS FOR CLADDING ATTACHMENT AND SYSTEMS ONLY. ALL IMPLIED WARRANTIES INCLUDING APPROPRIATENESS FOR A SPECIFIC PURPOSE ARE

EXPLICITLY EXCLUDED.



This document is property of nwfacade and should not be used, duplicated or modified without the express written consent. Copyright © 2021 rm/facade, All Rights Reserved: Drawing is for visual purposes only, GC, Installer, supplier contractor to verify all product materials, dimensions, color, size

STYRO SYSTEMS & CLADDINGS, INC.

(704) 895-6006 P.

(704) 894-9082 F.

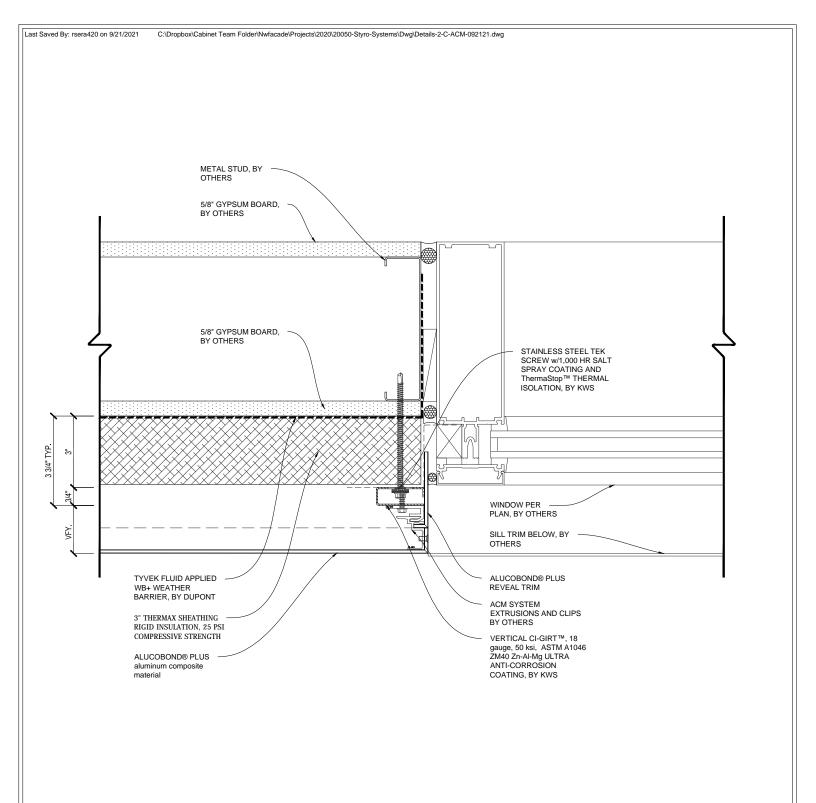
Cornelius, NC 28031 5

DRAWING DISCLAIMER:
ILLUSTRATION ONLY, DETAILS ARE PROVIDED FOR CONCEPTUAL PURPOSES
ONLY, ALWAYS REVIEW LOADING REQUIREMENTS WITH THE PROJECT ENGINEER
FOR LOCAL/STATE STANDARD CODE REQUIREMENTS, AND USE APPOPRIATE
FASTENERS AND SPACING AS REQUIRED. PROJECT SPECIFIC ENGINEERING (BY
OTHERS) IS REQUIRED TO ADDRESS LOCAL WIND LOAD, CLADDING
WEIGHTITYPE, PROJECTION, SPACING, ORIENTATION AND SUPPORT LOADING,
ETC.) ALWAYS CONSULT LOCAL BUILDING AND FIRE CODE REQUIREMENTS
ETC.) ALWAYS CONSULT LOCAL BUILDING AND FIRE CODE REQUIREMENTS RELATED TO NFPA 285, HOURLY WALL ASSEMBLIES OR OTHER FIRE RELATED RECOUREMENTS. CONTACT STYNG SYSTEMS & CLADDING, INC. FOR ADDITIONAL INFORMATION. GUIDE DETAILS BY STYRO SYSTEMS & CLADDING, INC ARE PROVIDED FOR GENERAL REFERENCE ONLY AND REPRESENT TYPICAL CONDITIONS FOR CLADDING ATTACHMENT AND SYSTEMS ONLY. ALL IMPUED WARRANTIES INCLUDING APPROPRIATENESS FOR A SPECIFIC PURPOSE ARE

EXPLICITLY EXCLUDED.

20050

07



ALUCOBOND® PLUS: WINDOW JAMB 2-C-ACM

DET / ARCH REF:

80

Styro Systems & Claddings, Inc.



info@styrosystemscarolinas.com
www.styrosystemscarolinas.com

8206 Village Harbor Dr. Cornelius, NC 28031 (704) 895-6006 P. (704) 894-9082 F.

This document is property of nwlacade and should not be used, duplicated or modified without the express written consent. Copyright © 2021 nwlacade, All Rights Reserved: Drawing is for visual purposes only, GC, Installer, supplier contractor to verify all product materials, dimensions, color, size

	#	DESCRIPTION	DATE	INI.	System:
	1	5-MV-ACM Final	09/14/2021	rps	
	2	2-C-ACM Final	09/21/2021	rps	DRAWING DISCLAIMER:
	3	-			ONLY. ALWAYS REVIEW FOR LOCAL/STATE STAN
	4			-	FASTENERS AND SPACIS OTHERS) IS REQUIRED 1
	5	-		-	WEIGHT/TYPE, PROJECT ETC.) ALWAYS CONSULT
	6	-			RELATED TO NFPA 285, REQUIREMENTS. CONTA INFORMATION. GUIDE DI
Ī	7	-			PROVIDED FOR GENERAL CONDITIONS FOR CLADI
	8			-	WARRANTIES INCLUDING EXPLICITLY EXCLUDED.

Styro-Systems 2-C-ACM

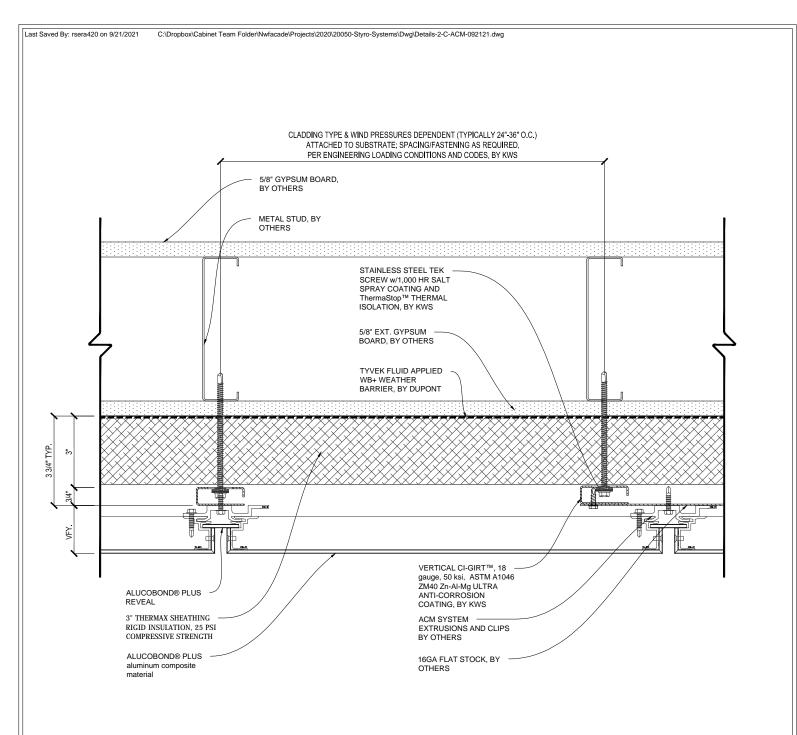
DRAWING DISCLAIMER:
ILLUSTRATION ONLY, DETAILS ARE PROVIDED FOR CONCEPTUAL PURPOSES
ONLY, ALWAYS REVIEW LOADING REQUIREMENTS WITH THE PROJECT ENGINEER
FOR LOCALISATE STANDARD CODE REQUIREMENTS, AND USE APPOPRIATE
FASTENERS AND SPACING AS REQUIRED. PROJECT SPECIFIC ENGINEERING (BY
OTHERS) IS REQUIRED TO ADDRESS LOCAL WIND LOAD, CLADDING,
WEIGHT/TYPE, PROJECTION, SPACING, ORIENTATION AND SUPPORT LOADING,
ETC.) ALWAYS CONSULT LOCAL BUILDING AND FIRE CODE REQUIREMENTS.
RELATED TO NFPA 285, HOURLY WALL ASSEMBLES OR OTHER FIRE RELATED
REQUIREMENTS. CONTACT STYRO SYSTEMS & CLADDING, INC. FOR ADDITIONAL
INFORMATION, GUIDE DETAILS BY STYRO SYSTEMS & CLADDING, INC ARE
PROVIDED FOR GENERAL REFERENCE ONLY AND REPRESENT TYPICAL
CONDITIONS FOR CLADDING ATTACHMENT AND SYSTEMS SONLY, ALL IMPLIED
WARRANTIES INCLUDING APPROPRIATENESS FOR A SPECIFIC PURPOSE ARE

Γitle:	DET

3" = 1'-0"

20050

^{eet:} 08



ALUCOBOND® PLUS: VERTICAL JOINT 2-C-ACM

DET / ARCH REF:

Styro Systems & Claddings, Inc.



info@styrosystemscarolinas.com www.styrosystemscarolinas.com

> 8206 Village Harbor Dr. Cornelius, NC 28031 (704) 895-6006 P. (704) 894-9082 F.

This document is property of nwlacade and should not be used, duplicated or modified without the express written consent. Copyright @ 2021 nwlacade, All Rights Reserved: Drawing is for visual purposes only, GC, Installer, supplier contractor to verify all product materials, dimensions, color, size.

_					
	#	DESCRIPTION	DATE	INI.	System:
	1	5-MV-ACM Final	09/14/2021	rps	
	2	2-C-ACM Final	09/21/2021		DRAWING DISCLAIMER:
	3				ONLY. ALWAYS REVIEW FOR LOCAL/STATE STAN
	4				FASTENERS AND SPACIO OTHERS) IS REQUIRED 1
	5	-	-	-	WEIGHT/TYPE, PROJECT ETC.) ALWAYS CONSULT
	6				RELATED TO NFPA 285, REQUIREMENTS. CONTAINFORMATION. GUIDE DI
آآ	7				PROVIDED FOR GENERAL CONDITIONS FOR CLADI
	8				WARRANTIES INCLUDING EXPLICITLY EXCLUDED.

Styro-Systems 2-C-ACM

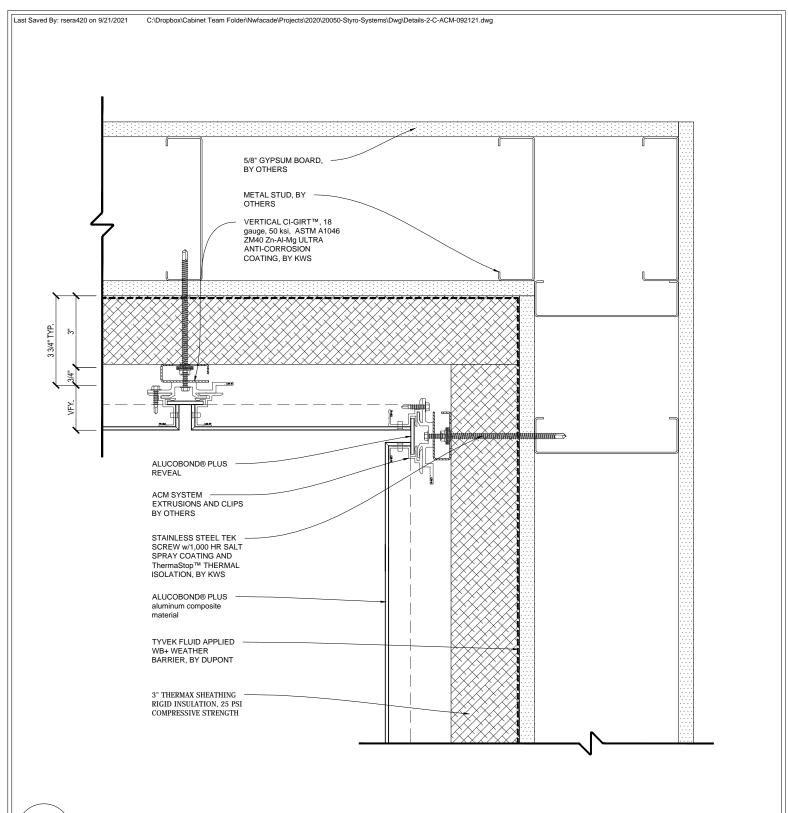
DRAWING DISCLAIMER:
ILLUSTRATION ONLY, DETAILS ARE PROVIDED FOR CONCEPTUAL PURPOSES
ONLY, ALWAYS REVIEW LOADING REQUIREMENTS WITH THE PROJECT ENGINEER
FOR LOCAL/STATE STANDARD CODE REQUIREMENTS, AND USE APPROPRIATE
FASTENERS AND SPACING AS REQUIRED, PROJECT SPECIFIC ENGINEERING (BY
OTHERS) IS REQUIRED TO ADDRESS LOCAL WIND LOAD, CLADDING
WEIGHT/TYPE, PROJECTION, SPACING, ORIENTATION AND SUPPORT LOADING,
ETC., ALWAYS CONSULT LOCAL BUILDING AND FIRE CODE REQUIREMENTS
RELATED TO NFPA 285, HOURLY WALL ASSEMBLIES OR OTHER FIRE RELATED
REQUIREMENTS. CONTACT STYRO SYSTEMS & CLADDING, INC. FOR ADDITIONAL
INFORMATION. GUIDE DETAILS BY STYRO SYSTEMS & CLADDING, INC ARE
PROVIDED FOR GENERAL REFERENCE ONLY AND REPRESENT TYPICAL
CONDITIONS FOR CLADDING ATTACHMENT AND SYSTEMS STEMS ONLY. ALL IMPLIED
WARRANTES INCLUDING APPROPRIATENESS FOR A SPECIFIC PURPOSE ARE

Title:	DET	

e: 3" = 1'-0"

20050

10



ALUCOBOND® PLUS: INSIDE CORNER 2-C-ACM

DET / ARCH REF:

Styro Systems & Claddings, Inc.



info@styrosystemscarolinas.com www.styrosystemscarolinas.com

> 8206 Village Harbor Dr. Cornelius, NC 28031 (704) 895-6006 P. (704) 894-9082 F.

This document is property of nwfacade and should not be used, duplicated or modified without the express written consent. Copyright © 2021 nwfacade, All Rights Reserved: Drawing is for visual purposes only, GC, Installer, supplier contractor to verify all product materials, dimensions, color, size.

	#	DESCRIPTION	DATE	INI.
	1	5-MV-ACM Final	09/14/2021	rps
	2	2-C-ACM Final	09/21/2021	rps
	3			
	4	-		
	5	-		
	6	-		
Ī	7			
	8	-		

Styro-Systems 2-C-ACM

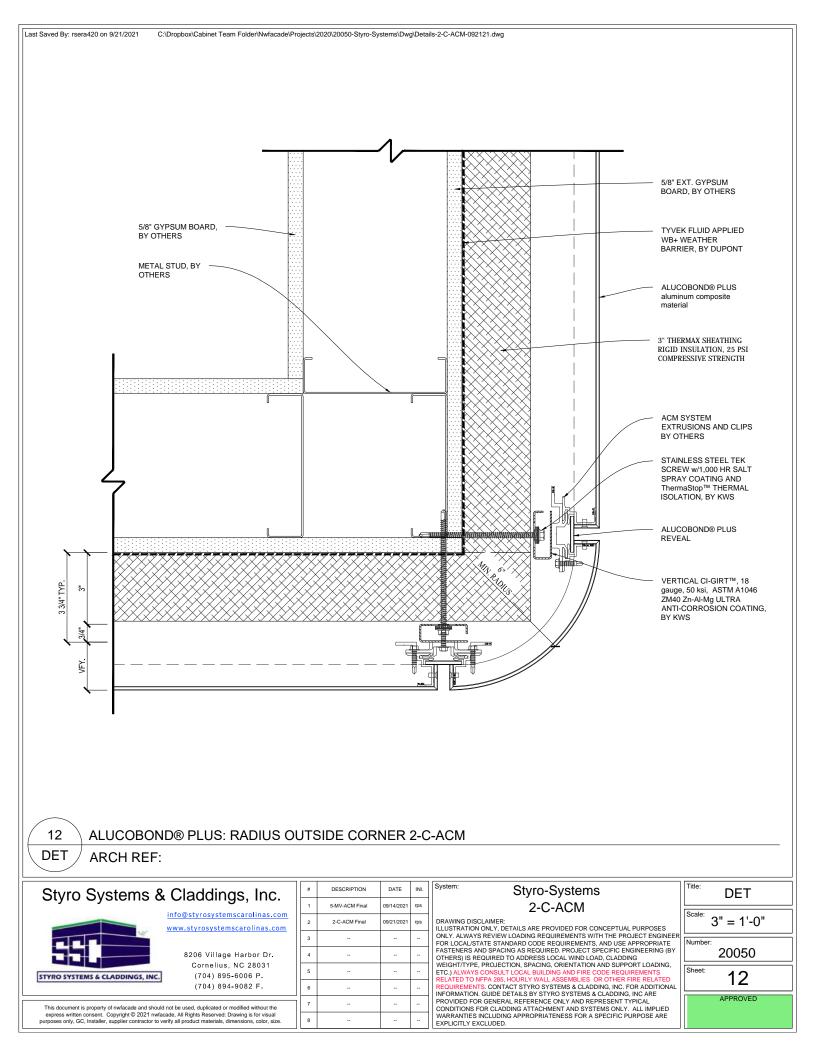
EXPLICITLY EXCLUDED.

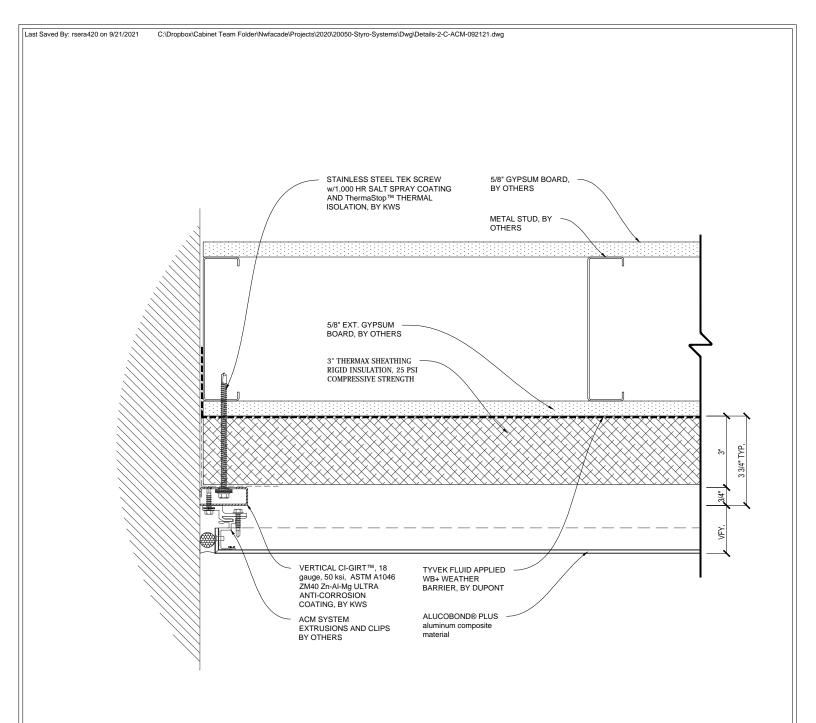
DRAWING DISCLAIMER:
ILLUSTRATION ONLY, DETAILS ARE PROVIDED FOR CONCEPTUAL PURPOSES
ONLY, ALWAYS REVIEW LOADING REQUIREMENTS WITH THE PROJECT ENGINEER
FOR LOCAL/STATE STANDARD CODE REQUIREMENTS, AND USE APPROPRIATE
FASTENERS AND SPACING AS REQUIRED, PROJECT SPECIFIC ENGINEERING (BY
OTHERS) IS REQUIRED TO ADDRESS LOCAL WIND LOAD, CLADDING
WEIGHT/TYPE, PROJECTION, SPACING, ORIENTATION AND SUPPORT LOADING,
ETC., ALWAYS CONSULT LOCAL BUILDING AND FIRE CODE REQUIREMENTS
RELATED TO NFPA 285, HOURLY WALL ASSEMBLIES OR OTHER FIRE RELATED
REQUIREMENTS. CONTACT STYRO SYSTEMS & CLADDING, INC. FOR ADDITIONAL
INFORMATION. GUIDE DETAILS BY STYEONS & CLADDING, INC ARE
PROVIDED FOR GENERAL REFERENCE ONLY AND REPRESENT TYPICAL
CONDITIONS FOR CLADDING ATTACHMENT AND SYSTEMS ONLY. ALL IMPUIED
WARRANTES INCLUDING APPROPRIATEMESS FOR A SPECIFIC PURPOSE ARE

3" = 1'-0"

umber: 20050

neet: 11





ALUCOBOND® PLUS: ENDWALL CONDITION 2-C-ACM

DET / ARCH REF:

Styro Systems & Claddings, Inc.



info@styrosystemscarolinas.com
www.styrosystemscarolinas.com

8206 Village Harbor Dr. Cornelius, NC 28031 (704) 895-6006 P. (704) 894-9082 F.

This document is property of nwfacade and should not be used, duplicated or modified without the express written consent. Copyright © 2021 rmifacade, All Rights Reserved: Drawing is for visual purposes only, GC, installer, supplier contractor to verify all product materials, dimensions, color, size

	#	DESCRIPTION	DATE	INI.	System:
	1	5-MV-ACM Final	09/14/2021	rps	
	2	2-C-ACM Final	09/21/2021	rps	DRAWING DISCLAIMER:
	3	-		-	ONLY. ALWAYS REVIEW FOR LOCAL/STATE STAN
	4	-	OTHERS) IS RE	FASTENERS AND SPACIN OTHERS) IS REQUIRED T	
	5	-	-	1	WEIGHT/TYPE, PROJECT ETC.) ALWAYS CONSULT RELATED TO NFPA 285. F
	6			1	REQUIREMENTS. CONTA INFORMATION, GUIDE DE
٦ſ	7	-			PROVIDED FOR GENERA CONDITIONS FOR CLADE
	8			-	WARRANTIES INCLUDING EXPLICITLY EXCLUDED.

Styro-Systems 2-C-ACM

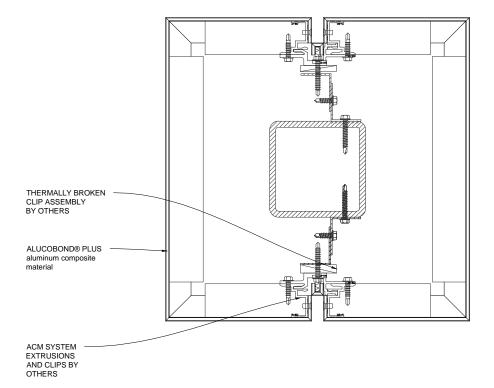
DRAWING DISCLAIMER:
ILLUSTRATION ONLY, DETAILS ARE PROVIDED FOR CONCEPTUAL PURPOSES
ONLY, ALWAYS REVIEW LOADING REQUIREMENTS WITH THE PROJECT ENGINEER
FOR LOCAL/STATE STANDARD CODE REQUIREMENTS, AND USE APPROPRIATE
FASTENERS AND SPACING AS REQUIRED, PROJECT SPECIFIC ENGINEERING (BY
OTHERS) IS REQUIRED TO ADDRESS LOCAL WIND LOAD, CLADDING
WEIGHT/TYPE, PROJECTION, SPACING, ORIENTATION AND SUPPORT LOADING,
ETC., ALWAYS CONSULT LOCAL BUILDING AND FIRE CODE REQUIREMENTS
RELATED TO NFPA 285, HOURLY WALL ASSEMBLIES OR OTHER FIRE RELATED
REQUIREMENTS. CONTACT STYRO SYSTEMS & CLADDING, INC. FOR ADDITIONAL
INFORMATION. GUIDE DETAILS BY STYRO SYSTEMS & CLADDING, INC ARE
PROVIDED FOR GENERAL REFERENCE ONLY AND REPRESENT TYPICAL
CONDITIONS FOR CLADDING ATTACHMENT AND SYSTEMS ONLY. ALL IMPLIED
WARRANTES INCLUDING APPROPRIATEMESS FOR A SPECIFIC PURPOSE ARE

Title:	DET	

3" = 1'-0"

20050

et: 13



ALUCOBOND® PLUS: SQUARE COLUMN COVER 2-C-ACM

DET / ARCH REF:

Styro Systems & Claddings, Inc.



info@styrosystemscarolinas.com www.styrosystemscarolinas.com

> 8206 Village Harbor Dr. Cornelius, NC 28031 (704) 895-6006 P. (704) 894-9082 F.

This document is property of nwfacade and should not be used, duplicated or modified without the express written consent. Copyright © 2021 rwfacade, All Rights Reserved: Drawing is for visual purposes only, GC, Installer, supplier contractor to verify all product materials, dimensions, color, size

	#	DESCRIPTION	DATE	INI.	System:
	1	5-MV-ACM Final	09/14/2021	rps	
	2	2-C-ACM Final	09/21/2021	rps	DRAWING DISCLAIMER:
	3	-		-	ILLUSTRATION ONLY, DE ONLY. ALWAYS REVIEW FOR LOCAL/STATE STAN
	4	_			FASTENERS AND SPACIN OTHERS) IS REQUIRED T
	5	-			WEIGHT/TYPE, PROJECT ETC.) ALWAYS CONSULT
	6		-	-	RELATED TO NFPA 285, F REQUIREMENTS. CONTA INFORMATION, GUIDE DE
7	7				PROVIDED FOR GENERA CONDITIONS FOR CLADE
	8				WARRANTIES INCLUDING EXPLICITLY EXCLUDED.

Styro-Systems 2-C-ACM

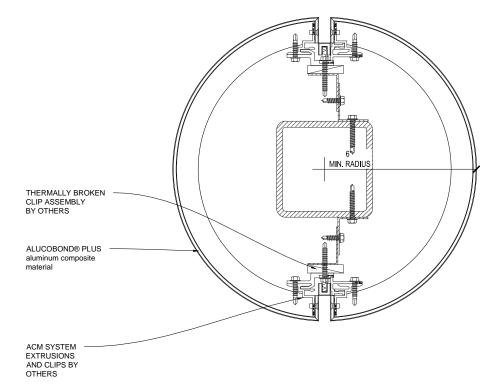
DRAWING DISCLAIMER:
ILLUSTRATION ONLY, DETAILS ARE PROVIDED FOR CONCEPTUAL PURPOSES
ONLY, ALWAYS REVIEW LOADING REQUIREMENTS WITH THE PROJECT ENGINEER
FOR LOCAL/STATE STANDARD CODE REQUIREMENTS, AND USE APPROPRIATE
FASTENERS AND SPACING AS REQUIRED. PROJECT SPECIFIC ENGINEERING (BY
OTHERS) IS REQUIRED TO ADDRESS LOCAL WIND LOAD, CLADDING
WEIGHTTYPE, PROJECTION, SPACING, ORIENTATION AND SUPPORT LOADING,
ETC.) ALWAYS CONSULT LOCAL BUILDING AND FIRE CODE REQUIREMENTS
RELATED TO NEPA 295. HOURLY WALL ASSEMBLIES OR OTHER FIRE RELATED
REQUIREMENTS. CONTACT STYRO SYSTEMS & CLADDING, INC. FOR ADDITIONAL
INFORMATION, GUIDE DETAILS BY STYRO SYSTEMS & CLADDING, INC ARE
PROVIDED FOR GENERAL REFERENCE ONLY AND REPRESENT TYPICAL
CONDITIONS FOR CLADDING ATTACHMENT AND SYSTEMS ONLY, ALL IMPLIED
WARRANTIES INCLUDING APPROPRIATEMESS FOR A SPECIFIC PURPOSE ARE

itle:	DET	

3" = 1'-0"

umber: 20050

^{eet:} 14



ALUCOBOND® PLUS: RADIUS COLUMN COVER 2-C-ACM

DET / ARCH REF:

Styro Systems & Claddings, Inc.



info@styrosystemscarolinas.com www.styrosystemscarolinas.com

> 8206 Village Harbor Dr. Cornelius, NC 28031 (704) 895-6006 P. (704) 894-9082 F.

This document is property of nwfacate and should not be used, duplicated or modified without the express written consent. Copyright © 2021 nwfacade, All Rights Reserved: Drawing is for visual purposes only, GC, Installer, supplier contractor to verify all product materials, dimensions, color, size

	#	DESCRIPTION	DATE	INI.	
	1	5-MV-ACM Final	09/14/2021	rps	
	2	2-C-ACM Final	09/21/2021	rps	
	3				
	4	-			
	5	-		-	
	6				
7	7				
	8				

Styro-Systems 2-C-ACM

EXPLICITLY EXCLUDED.

DRAWING DISCLAIMER:
ILLUSTRATION ONLY, DETAILS ARE PROVIDED FOR CONCEPTUAL PURPOSES
ONLY, ALWAYS REVIEW LOADING REQUIREMENTS WITH THE PROJECT ENGINEER
FOR LOCALISTATE STANDABD CODE REQUIREMENTS, AND USE APPOPRIATE
FASTENERS AND SPACING AS REQUIRED. PROJECT SPECIFIC ENGINEERING (BY
OTHERS) IS REQUIRED TO ADDRESS LOCAL WIND LOAD, CLADDING,
WEIGHT/TYPE, PROJECTION, SPACING, ORIENTATION AND SUPPORT LOADING,
ETC.) ALWAYS CONSULT LOCAL BUILDING AND FIRE CODE REQUIREMENTS.
RELATED TO NFPA 285, HOURLY WALL ASSEMBLES OR OTHER FIRE RELATED
REQUIREMENTS. CONTACT STYRO SYSTEMS & CLADDING, INC. FOR ADDITIONAL
INFORMATION, GUIDE DETAILS BY STYRO SYSTEMS & CLADDING, INC ARE
PROVIDED FOR GENERAL REFERENCE ONLY AND REPRESENT TYPICAL
CONDITIONS FOR CLADDING ATTACHMENT AND SYSTEMS SONLY, ALL IMPLIED
WARRANTIES INCLUDING APPROPRIATENESS FOR A SPECIFIC PURPOSE ARE

itle:	DET	

3" = 1'-0"

umber: 20050

et: 15